# Infrared Data Association 'Tiny TP': A Flow-Control Mechanism for use with IrLMP



Version 1.1

20th October 1996

#### Authors:

Stuart Williams, David Suvak, Paul McClellan (Hewlett-Packard Company) Frank Novak (IBM Corporation)

#### **Document Status: Version 1.1**

- 1.1a to 1.1 On 17<sup>th</sup> October 1996 the IrDA Board voted to accept the Technical Committee's recommendation that Draft Version 1.1a of the Tiny TP specification be adopted as Version 1.1 of that specification.
- 1.0. to 1.1a The use of an explicit zero-valued MaxSduSize parameter during TTP connection establishment has been deleted to enable LITE implementations of Tiny TP that do not implement SAR to merely test for the presence or absence of the MaxSduSize parameter rather the having to inspect its value for zero as well.

As a consequence the overloading of the MaxSduSize parameter to tag bytestream or sequenced packet semantics during connection establishment, suggested in Appendix A Section 4.3 has been removed.

Clarification has been added to section 2.3.2.1 that clearly states that the MaxSduSize parameter is strictly applied to the size of SDUs exchanged between peer TTP clients.

#### INFRARED DATA ASSOCIATION (IrDA) - NOTICE TO THE TRADE -

#### SUMMARY:

Following is the notice of conditions and understandings upon which this document is made available to members and non-members of the Infrared Data Association.

- Availability of Publications, Updates and Notices
- Full Copyright Claims Must be Honored
- Controlled Distribution Privileges for IrDA Members Only
- · Trademarks of IrDA Prohibitions and Authorized Use
- · No Representation of Third Party Rights
- · Limitation of Liability
- Disclaimer of Warranty
- Product Testing for IrDA Specification Conformance

#### IrDA PUBLICATIONS and UPDATES:

IrDA publications, including notifications, updates, and revisions, are accessed electronically by IrDA members in good standing during the course of each year as a benefit of annual IrDA membership. Electronic copies are available to the public on the IrDA web site located at irda.org. Requests for publications, membership applications or more information should be addressed to: Infrared Data Association, P.O. Box 3883, Walnut Creek, California, U.S.A. 94598; or e-mail address: info@irda.org; or by calling John LaRoche at (510) 943-6546 or faxing requests to (510) 934-5600.

#### **COPYRIGHT**:

- 1. Prohibitions: IrDA claims copyright in all IrDA publications. Any unauthorized reproduction, distribution, display or modification, in whole or in part, is strictly prohibited.
- 2. Authorized Use: Any authorized use of IrDA publications (in whole or in part) is under NONEXCLUSIVE USE LICENSE ONLY. No rights to sublicense, assign or transfer the license are granted and any attempt to do so is void.

#### TRADEMARKS:

- 1. Prohibitions: IrDA claims exclusive rights in its trade names, trademarks, service marks, collective membership marks and certification marks (hereinafter collectively "trademarks"), including but not limited to the following trademarks: INFRARED DATA ASSOCIATION (wordmark alone and with IR logo), IrDA (acronym mark alone and with IR logo), IR DATA CERTIFIED (composite mark), and MEMBER IrDA (wordmark alone and with IR logo). Any unauthorized use of IrDA trademarks is strictly prohibited.
- 2. Authorized Use: Any authorized use of a IrDA collective membership mark or certification mark is by NONEXCLUSIVE USE LICENSE ONLY. No rights to sublicense, assign or transfer the license are granted and any attempt to do so is void.

#### NO REPRESENTATION of THIRD PARTY RIGHTS:

IrDA makes no representation or warranty whatsoever with regard to IrDA member or third party ownership, licensing or infringement/non-infringement of intellectual property rights. Each recipient of IrDA publications, whether or not an IrDA member, should seek the independent advice of legal counsel with regard to any possible violation of third party rights arising out of the use, attempted use, reproduction, distribution or public display of IrDA publications.

IrDA assumes no obligation or responsibility whatsoever to advise its members or non-members who receive or are about to receive IrDA publications of the chance of infringement or violation of any right of an IrDA member or third party arising out of the use, attempted use, reproduction, distribution or display of IrDA publications.

#### LIMITATION of LIABILITY:

BY ANY ACTUAL OR ATTEMPTED USE, REPRODUCTION, DISTRIBUTION OR PUBLIC DISPLAY OF ANY IrDA PUBLICATION, ANY PARTICIPANT IN SUCH REAL OR ATTEMPTED ACTS, WHETHER OR NOT A MEMBER OF IrDA, AGREES TO ASSUME ANY AND ALL RISK ASSOCIATED WITH SUCH ACTS, INCLUDING BUT NOT LIMITED TO LOST PROFITS, LOST SAVINGS, OR OTHER CONSEQUENTIAL, SPECIAL, INCIDENTAL OR PUNITIVE DAMAGES. IrDA SHALL HAVE NO LIABILITY WHATSOEVER FOR SUCH ACTS NOR FOR THE CONTENT, ACCURACY OR LEVEL OF ISSUE OF AN IrDA PUBLICATION.

#### **DISCLAIMER of WARRANTY:**

All IrDA publications are provided "AS IS" and without warranty of any kind. IrDA (and each of its members, wholly and collectively, hereinafter "IrDA") EXPRESSLY DISCLAIM ALL WARRANTIES, EXPRESS OR IMPLIED, INCLUDING BUT NOT LIMITED TO, THE IMPLIED WARRANTIES OF MERCHANTABILITY AND FITNESS FOR A PARTICULAR PURPOSE AND WARRANTY OF NON-INFRINGEMENT OF INTELLECTUAL PROPERTY RIGHTS.

Irda does not warrant that its publications will meet your requirements or that any use of a publication will be un-interrupted or error free, or that defects will be corrected. Furthermore, Irda does not warrant or make any representations regarding use or the results or the use of Irda publications in terms of their correctness, accuracy, reliability, or otherwise. No oral or written publication or advice of a representative (or member) of Irda Shall Create a warranty or in any way increase the scope of this warranty.

#### **LIMITED MEDIA WARRANTY:**

IrDA warrants ONLY the media upon which any publication is recorded to be free from defects in materials and workmanship under normal use for a period of ninety (90) days from the date of distribution as evidenced by the distribution records of IrDA. IrDA's entire liability and recipient's exclusive remedy will be replacement of the media not meeting this limited warranty and which is returned to IrDA. IrDA shall have no responsibility to replace media damaged by accident, abuse or misapplication. ANY IMPLIED WARRANTIES ON THE MEDIA, INCLUDING THE IMPLIED WARRANTIES OF MERCHANTABILITY AND FITNESS FOR A PARTICULAR PURPOSE, ARE LIMITED IN DURATION TO NINETY (90) DAYS FROM THE DATE OF DELIVERY. THIS WARRANTY GIVES YOU SPECIFIC LEGAL RIGHTS, AND YOU MAY ALSO HAVE OTHER RIGHTS WHICH VARY FROM PLACE TO PLACE.

#### **COMPLIANCE and GENERAL:**

Membership in IrDA or use of IrDA publications does NOT constitute IrDA compliance. It is the sole responsibility of each manufacturer, whether or not an IrDA member, to obtain product compliance in accordance with IrDA Specifications.

All rights, prohibitions of right, agreements and terms and conditions regarding use of IrDA publications and IrDA rules for compliance of products are governed by the laws and regulations of the United States. However, each manufacturer is solely responsible for compliance with the import/export laws of the countries in which they conduct business. The information contained in this document is provided as is and is subject to change without notice.

# Contents

1. INTRODUCTION	1
1.1 References	1
2. ELEMENTS OF PROCEDURE	2
2.1 Tiny TP Service Access Point Addresses	2
2.2 Tiny TP Service Primitives	
2.2.1 TTP_Connect	2
2.2.2 TTP_Disconnect	
2.2.3 TTP_Data	4
2.2.4 TTP_UData	4
2.2.5 TTP_LocalFlow	
2.3 Tiny TP Protocol Data Units	5
2.3.1 Data TTP-PDUs	
2.3.2 Connect TTP-PDUs	6
2.4 Detailed Operation	8
2.4.1 Variables	9
2.4.2 Credit Operation	
2.4.3 Segmentation and Reassembly	
2.4.4 Event/Action Table	11
3. IRLMP IAS OBJECT AND ATTRIBUTES	15
3.1 Exported Attributes	15
4. APPENDIX A IMPLEMENTATION CONSIDERATIONS	16
4.1 Tiny TP Buffering	
4.1.1 Receive Buffer Pool	
4.1.2 SAR Reassembly Buffer	16
4.1.3 Combined Buffer Pool and SAR Reassembly Buffer	
4.2 Closing TTP Connections	
4.3 Byte Stream v Sequenced Packet Service	

# 1. Introduction

Whilst IrLAP provides a flow-control mechanism between peer IrLAP [1] entities, the introduction of multiplexed channels above IrLAP by IrLMP LM-MUX [2] introduces a problem. Reliance on IrLAP to provide flow-control for a multiplexed channel can result in dead-locks if the consumption of data from one multiplexed channel is dependent on data flowing in an adjacent multiplexed channel. Conversely, if inbound data on a multiplexed channel cannot be consumed and the underlying IrLAP connection cannot be flow-controlled off due to the possibility of deadlock, inbound data (freshly arrived or buffered) must be discarded in the event of buffer exhaustion. Sadly this reduces the reliable delivery service provided by IrLAP to a best effort delivery service provided by IrLMP LM-MUX (when multiple multiplexed channels are in operation).

There are at least two possible solutions for restoring a reliable delivery service above IrLMP LM-MUX.

- 1. Provide a per application stream flow-control mechanism above LM-MUX between peer application entities. This ensures that there is always sufficient buffer space available to accomodate in-bound application data. OR
- 2. Provide a per application stream retransmission mechanism above LM-MUX that recovers from the loss of data that arises if inbound buffering become exhausted.

The Tiny TP protocol detailed in this document provides just:

- · independently flow controlled transport connections
- · segmentation and reassembly

#### 1.1 References

- [2] "Serial Infrared Link Access Protocol", IrLAP, Version 1.0, Infrared Data Association, June 1994
- [4] "Link Management Protocol", IrLMP, Version 1.0, Infrared Data Association, August 1994

# 2. Elements of Procedure

# 2.1 Tiny TP Service Access Point Addresses.

Since each Tiny TP Service Access Point (TTPSAP) is accessible through one and only one IrLMP LM-MUX LSAP the syntax of a TTPSAP address is identical to that of an IrLMP LSAP address. Namely:

<TTSAP Address> = <LSAP Address> = <DeviceAddress><LSAP-SEL>

Thus a TTSAP is identified by the address of the LSAP through which it is accessed.

Similarly, a TTP connection (or TTP connection endpoint) is identified by the pair of TTPSAP addresses at each end of the connection.

# 2.2 Tiny TP Service Primitives

# 2.2.1 TTP\_Connect

TTP_Connect.request(	Called TTPSAP, Requested QoS, Calling MaxSduSize Calling UserData )
TTP_Connect.indication(	Calling TTPSAP, Resultant QoS, Calling MaxSduSize Calling UserData )
TTP_Connect.response(	Calling TTPSAP, Called MaxSduSize, Called UserData)
TTP_Connect.confirm(	Called TTPSAP, Resultant QoS, Called MaxSduSize Called UserData)

TTPSAP A reference to a TTPSAP which is also an implicit reference

to the corresponding IrLMP LM-MUX LSAP.

QoS IrLMP/IrLAP Quality of Service parameters.

MaxSduSize The maximum size of the UserData field, in bytes, that may

delivered in a TTP\_Data.indication primitive at the Calling and Called ends of the TTP connection respectively. The Calling and Called values for MaxSduSize are specified

independently and may differ.

A value of zero disables segmentation and reassembly (SAR). The UserData field submitted in TTP\_Data.request must then fit within a single Data TTP-PDU whose maximum size is

determined by IrLAP negotiation.

UserData

Calling UserData is passed from the entity initiating a TTP connection to the entity that should respond to an incomming TTP connection request. Likewise, Called UserData is passed back from the responding entity to the initiating entity.

The total size of the Connect TTP-PDUs transferred during connection establishment is limited by the size negotiated for the underlying IrLAP connection. Currently the maximum size of the Parameters field of the Connect TTP-PDU is 6 bytes, therefore a connect UserData field of 52 bytes<sup>1</sup> or less can always be transferred during connection establishment.

Typically this might be used as a signature field to help decide whether to accept the connection; parameter negotiation between TTP clients; or simply to piggyback a small amount of data.

This service is used to establish a TTP-connection between two IrLMP LSAPs. They are similar to the corresponding IrLMP LM-MUX LM-Connect primitives.

# 2.2.2 TTP\_Disconnect

TTP\_Disconnect.request(UserData)

TTP\_Disconnect.indication(Reason, UserData)

Reason Disconnect Reason: passed through from IrLMP. Values other

than  ${\tt UserRequested}$  indicate that the connection was terminated by the TTP service provider rather than by the

peer TTP client entity.

UserData Present only if the reason field specifies UserRequested

Up to 60 bytes of data accompanying the disconnect.

Typically this might be used to carry application specific diagnostic/reason information concerning the disconnect.

This service is used to: reject incoming TTP connections; terminate a TTP connection; and to indicate both the normal and abnormal termination of a TTP connection.

The TTP Disconnect service primitives are mapped to the corresponding IrLMP[4] LM\_Disconnect service primitives. However, a TTP\_Disconnect.indication, generated in response to the invocation (by IrLMP) of an LM\_Disconnect.indication, is schedule to occur after all preceding data received on the TTP connection has been passed to the local TTP client exception of any partially reassembled TTP SDUs). Likewise, in response to the invocation of LM\_Disconnect.request, generated TTP Disconnect.request by the local TTP client, is schedule after all preceding data for the TTP connection received from the local TTP client has been transferred to IrLMP.

\_

<sup>&</sup>lt;sup>1</sup> The minimum IrLAP maximum data size is 64 bytes. The Connect LM-PDU has a 4 byte header. If a maximum length MaxSduSize parameter is present then the Connect TTP-PDU currently has a maximum header length of 8 bytes. 64-4-8=52

# 2.2.3 TTP\_Data

TTP Data.request(UserData)

TTP\_Data.indication(UserData,Status)

UserData

This is the TTP Client Service Data Unit (SDU) that is exchanged between TTP Clients.

If SAR is active then the size of the UserData field submitted in the .request primitive must not exceed the MaxSduSize

indicated in the TTP\_Connect.indication or

TTP\_Connect.confirm primitive that established the connection.

Likewise the size of UserData field delivered using the .indication primitive may not exceed the MaxSduSize

indicated in the TTP Connect.request or

TTP Connect.response primitive that established the

connection.

If SAR is inactive, then the size of the UserData field is

constrained to fit within a single Data TTP-PDU.

Status

Delivery Status may take the following values:

OK: If the reassembly process is inactive or

has successfully reassembled the inbound

SDU.

Truncated: If the reassembly process has truncated

the inbound SDU because its exceeds the

agreed size.

TTP SDUs submitted by the invocation of TTP\_Data.request are delivered to the corresponding peer by the invocation of TTP\_Data.indication. The TTP\_LocalFlow service is used to suspend and resume the generation of TTP\_Data.indication service primitives.

# 2.2.4 TTP\_UData

TTP\_UData.request(UserData)

TTP\_UData.indication(UserData)

Send data unreliably and without flow control. There is no guarantee that data sent in this manner will be delivered. These service primitives are mapped directly to the corresponding LM-UData service primitives for the underlying LSAP-connection. The size of the UserData field is constrained to fit a single Data LM-PDU used to convey the UserData (SDU).

# 2.2.5 TTP\_LocalFlow

TTP\_LocalFlow.request(Flow=on|off)

Flow

Flow=on enables the flow of received TTP SDUs to pass from the receiving TTP entity to the local TTP client via the local invocation of TTP\_Data.indication primitives.

Flow=off halts the flow of TTP SDUs to the local TTP client. Inbound data is held backlogged within the receiving TTP entity which may apply backpressure to halt the data flow at the sending peer TTP entity.

This service is used to control the flow of received TTP SDUs between the receiving TTP entity and its local client.

# 2.3 Tiny TP Protocol Data Units

# 2.3.1 Data TTP-PDUs

Data TTP-PDUs are carried in the UserData field of IrLMP LM-MUX Data LM-PDUs. Hence, Data TTP-PDUs are passed as the UserData parameter in IrLMP LM Data service primitives

These are the only IrLMP service primitives used to carry Data TTP-PDUs.

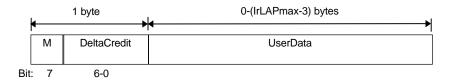


Figure 2.1 Data TTP-PDU

М

The More bit.

Only significant if SAR has been specified by the use of non-zero MaxSduSize during connection establishment.

When set indicates that the UserData field does not contain the last segment of a segmented TTP-SDU.

When clear indicates that the UserData field contains the final segment of a segmented TTP-SDU.

For Dataless Data TTP-PDUs (see below) the  ${\tt M}$  bit **MUST** be sent as 0 and is ignored on reception.

DeltaCredit

Specifies the number (0-127) of additional Data-Carrying Data TTP-PDUs that may be sent in the reverse direction.

A Data-Carrying Data TTP-PDU carries 1 or more octets of UserData.

A Dataless Data TTP-PDU has a zero length UserData field.

It is **always** permissible to send a dataless Data TTP-PDU in order to advance credit to the peer TTP Entity.

segmented TTP-SDU.

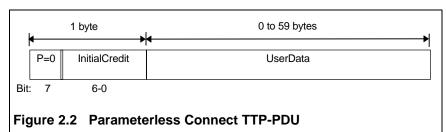
It is recommended that all segments of a segmented TTP-SDU except the last should fill outbound Data TTP-PDUs<sup>2</sup>.

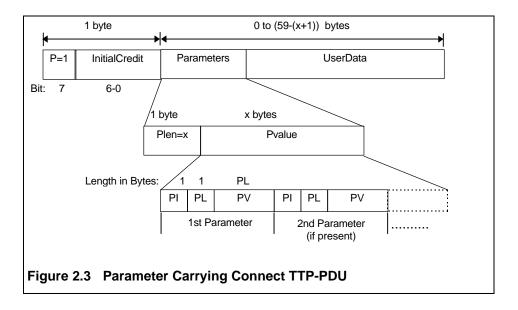
When SAR is not in operation TTP requires that TTP-SDUs fit within a single Data TTP-PDU.

#### 2.3.2 Connect TTP-PDUs

Connect TTP-PDUs are exchanged during connection establishment and are carried in the UserData field of Connect LM-PDUs and Connect Confirm LM-PDUs. Hence Connect TTP-PDUs are passed as UserData in the IrLMP LM\_Connect service primitives.

There are two forms of Connect TTP-PDU, once that carries a Parameters field and one that does not.





<sup>-</sup>

<sup>&</sup>lt;sup>2</sup> The maximum size of an outbound PDU may be constrained smaller than that imposed by IrLAP negotiation due to local buffer management considerations

P When set specifies that a variable length Parameters field

follows the InitialCredit field (Figure 2.3).

When clear specifies that the Parameters field is absent (Figure 2.2) and that parameters should assume their default

values.

InitialCredit Specifies the initial number (0-127) of Data-Carrying Data

TTP-PDUs that may be sent in the reverse direction. .

Parameters A variable length field composed of two subfield, a single byte

Plen that indicates the size in bytes (0-255) of the second subfield Pvalue. Pvalue contains a list of tuples of the form PI, PL and PV. PI and PL are each a single byte in size and identify the parameter being carried and specify the length of the value carried in its PV field respectively. The PV field carries the parameter value and its interpretation depends on the value of PI. This tuple mechanism is identical to that used for IrLAP parameter negotiation and for the IrCOMM control

channel.

If there are N parameters then the value of Plen is:

$$Plen = \sum_{x=1}^{N} (2 + PL_{x})$$

UserData

The remainder of the Connect LM-PDU used to carry the Connect TTP-PDU carries UserData that is exchanged between TTP clients during connection establishment.

Implicitly this field carries a single unsegmented TTP-SDU, ie. it DOES NOT carry the first segment of an SDU that is

continued in subsequent Data TTP-PDUs.

Currently the maximum size of the Parameters field is 7 bytes therefore a UserData field of up to 52 bytes may always be transferred. Future revisions of this standard may reduce this value.

#### 2.3.2.1 Connect TTP-PDU Parameters

Tiny TP curently defines only one parameter that may be carried in the Parameters field of a Connect TTP-PDU

Parameter Name: MaxSduSize

PI Value: 0x01

**PL Range**: 0x00-0x04

Value Semantics: The maximum size of the UserData field, in bytes, that may delivered in a

 ${\tt TTP\_Data.indication}$  primitive at the end of the connection sending the

parameter.

Non-zeroed values of MaxSduSize indicate the maximum TTP-SDU sizes that receiving TTP clients are prepared to accept. The value of this parameter should be strictly applied even if it is smaller than that indicated by the appropriate IrLAP maximum data size.

The PV field is interpreted as an unsigned integer that is transferred most significant byte first (big endian). Values lie in the range 1 through (2^32)-1. Leading zero bytes may be truncated.

The default value for this parameter is 0 and arises only when either the Parameters field is absent or the MaxSduSize parameter is absent from the Parameters field.

**MaxSduSize should never be sent with an explicit value of zero**<sup>3</sup>. Zero is the default value which arises when the parameter is absent Connect TTP-PDUs.

The default value of zero for MaxSduSize disables the operation of Segmentation and Reassembly. All outbound Data TTP-PDUs should be sent with the M bit cleared. The M bit is ignored on all inbound Data TTP-PDUs. The size of TTP-SDU passed as the UserData parameter in TTP\_Data service primitives will be constrained to fit within a single Data LM-PDU.

- 1 to  $(2^{32}-2)$  Values between 1 and  $(2^{32}-2)$  inclusive specify the maximum size in bytes of TTP-SDU that may be delivered to the end of the connection sending the Connect TTP-PDU that carries the MaxSduSize parameter.
- (2<sup>32</sup>-1) Specifies an unbounded MaxSduSize. In general, this indicates that TTP entity sending this parameter AND the corresponding TTP client are capable of receiving arbitrarily large SDUs. This is like to require that the implementation of the TTP entity supports the delivery of partially reassembled TTP-SDUs and that the TTP client is capable of processing partially delivered TTP-SDUs so that buffers may be recycled.

# 2.4 Detailed Operation

The operation of the TTP involves the exchange of Data TTP-PDUs described in Section 2.3.1. Effectively this adds a single octet of header to the IrLMP LM-MUX Data LM-PDUs. This additional octet is used to convey increments (credits) to the number of Data TTP-PDUs that may be exchanged in each direction using the underlying LM\_Data service.

-

<sup>&</sup>lt;sup>3</sup> This is to ensure that LITE implementations of TTP that do not support SAR NEVER have to inspect the value of the MaxSduSize parameter, they merely have to test for its presence.

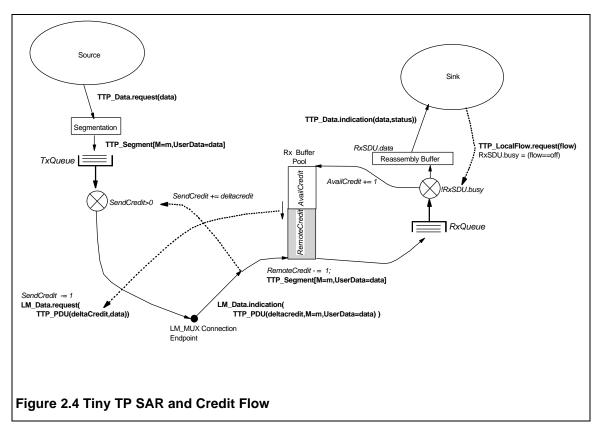


Figure 2.4 shows the manipulation of both inbound and outbound credit at one end of a TTP connection that has reached its data phase.

For the purposes of describing the operation of Tiny TP, Figure 2.4 and Table 2-1 (below) describe a buffer management scheme that assumes a fixed number of receive buffers is available to the connection and that available credit is advanced the peer TTP entity in an aggressive way. **However, other buffer management policies are legal**.

Possible variations include:

- dynamic variation of the number of receive buffers in use by a TTP connection.
   NB. Once credit has been advance to a peer (ie. transfered from AvailCredit to RemoteCredit) it cannot be reclaimed.
- a lazy policy for advancing credit. In the context of the description given, this means that credit is held longer at on AvailCredit rather than being advanced at the eariliest opportunity. This leaves buffers available to be reclaimed (from AvailCredit) and redeployed to other needy TTP connections or to relieve resource problems elsewhere in a system.

Note that Connect TTP-PDUs exchanged during connection establishment are **not** regarded as requiring or consuming credit. During connection establishment the use of segmentation and reassembly is indicated as are any constraints on the maximum Service Data Unit (SDU) that can be conveyed using the TTP\_Data service.

The TTP entity manipulates variables associated with each TTP-Connection that implicitly encode the state of the flow control mechanism for that connection. The mechanism is described in the Event/Action pairs of Table 2-1 (below).

#### 2.4.1 Variables

**AvailCredit** Credit available to advance to the peer TTP entity.

RemoteCredit Credit held by peer TTP Entity:
SendCredit Credit held by local TTP Entity

**Connected** A flag that monitors the state of the underlying LM-MUX connection.

**TxQueue** FIFO queue used to hold TTP\_Segments and TTP\_Disconnect requests. Holds

segmented SDUs and prevents a disconnect overtaking queued data.

**RxQueue** FIFO queue used to hold inbound TTP\_Segments and TTP\_Disconnect

requests. TTP\_Segments are transferred from RxQueue to the reassembly

buffer, RxSdu.data. Credit is recycled as this transfer takes place.

**MaxSegSize** The maximum size of segment conveyed in an outbound Data TTP-PDU.

TxMaxSduSize Received from peer TTP entity during connection establishment. Used to guard

the size of TTP-SDUs submitted using the TTP\_Data.request service primitive.

RxMaxSduSize Transmitted to peer TTP entity during connection establishment. Used to police

the size of inbound TTP-SDUs.

**RxSdu.size** The current size of a partially received SDU undergoing reassembly.

**RxSdu.data** The current partially received SDU undergoing reassembly.

**RxSdu.busy** A flag that controls the consumption of the receive queue. Set/cleared by

invocation of TTP\_LocalFlow.request.

# 2.4.2 Credit Operation

If **SendCredit** is non-zero then the local entity may reliably send data. While **SendCredit** is zero TTP\_Data.request primitives are left queued in sequence on **TxQueue** awaiting credit from the peer entity.

If **RemoteCredit** is non-zero then the peer entity is able to reliably send data.

If **AvailCredit** is non-zero then the local entity has credit available that it has not yet advanced to its peer. Credit is advanced in blocks of up to 127 with the normal flow of data.

If **RemoteCredit** falls below some configured **LowThreshold** and **AvailCredit** is or becomes non-zero whilst **TxQueue** is empty or **SendCredit** is zero, then **RemoteCredit** is advanced by the transmission of a dataless FlowData TTP-PDU.

# 2.4.3 Segmentation and Reassembly

When Segmentation and Reassembly (SAR) is disabled in a given direction then all SDUs exchanged must fit within a single Data TTP-PDU. In this case the M bit is ignored on reception.

When SAR is enabled and a received SDU exceeds the maximum SDU size indicated during connection establishment the resulting SDU is truncated and the truncated portion delivered (logically) when the final segment arrives with a status code that indicates that an error has occurred.

In the formal description that follows it should be noted that it is assumed that data is delivered to the TTP client only on reception of the last segment of an SDU subjected to SAR.

This may not be the case in some practical interfaces which allow the delivery of partially reassembled SDUs in the interests of economising on buffer space. This latter style of interface is capable of supporting unbounded SDU sizes. See Section 4.1 for more discussion of Tiny TP receive buffering strategies.

# 2.4.4 Event/Action Table

Event	Action
TTP_Connect.request(	Connected=False; AvailCredit=0; RxMaxSduSize=mSduSize;
CalledTTPSAP=sap-id,	RxSdu.size=0; RxSdu.busy=False;
RequestedQos=qos, MaxSduSize=mSduSize UserData=data)	n = DEFAULT_INITIAL_CREDIT /* Local Policy */
Usel Data=data)	RemoteCredit=0; SendCredit=0; if(n>127) { AvailCredit=n-127; n=127 } RemoteCredit=n;
	<pre>if( mSduSize == 0 )   ttpPdu =     ConnectTTP-PDU( P=0,InitialCredit=n,UserData=data ); else</pre>
	ttpPdu = ConnectTTP-PDU ( P=1, InitialCredit=n, Parameters={(PiMaxSduSize,mSduSize)} UserData=data );
	LM_Connect.request (     CalledLsap=sap-id, RequestedQos=qos,ClientData=ttpPdu)
TTP_Connect.response(	AvailCredit=0;RemoteCredit=0; RxMaxSduSize = mSduSize; RxSdu.size = 0; RxSdu.busy = False
	n = DEFAULT_INITIAL_CREDIT /* Local Policy */
	if(>127) { AvailCredit=n-127; n=127 } RemoteCredit=n
	<pre>if( mSduSize == 0 )   ttpPdu =     ConnectTTP-PDU( P=0,InitialCredit=n,UserData=data ); else   ttpPdu =     ConnectTTP-PDU ( P=1, InitialCredit=n,         Parameters={(PiMaxSduSize,mSduSize)}     UserData=data );</pre>
	LM_Connect.response(     CallingLsap=sap-id, RequestedQos=qos,ClientData=ttpPdu)     Connected=True;
TTP_Disconnect.request(UserData=data)	AppendTail(TxQueue, [TTP_Disconnect, UserData=data])
TTP_Data.request(UserData=data) \ ( sizeof(UserData)==0 \times !Connected )	Error;
TTP_Data.request(UserData=data) \rightarrow	//SAR Disabled
TxMaxSduSize == 0 \(\times \) (MaxSagSize) \(\times \) Cappacted	Error
sizeof(UserData)>(MaxSegSize) ∧ Connected  TTP_Data.request(UserData=data) ∧	//SAR Enabled
TxMaxSduSize ≠ 0 ∧	Error
sizeof(UserData)>TxMaxSduSize ∧ Connected	

Event	Action
TTP_Data.request(UserData=data) ^	// SAR Disabled queue as a last segment.
TxMaxSduSize == 0 \( \) sizeof(UserData)>0 \( \)	AppendTail(TxQueue
sizeof(UserData) <= MaxSegSize \times Connected	[TTP_Segment,M=0, UserData=data])
TTP_Data.request(UserData=data) ^	// SAR Enabled
TxMaxSduSize ≠ 0 ∧ sizeof(UserData)>0 ∧	
( TxMaxSduSize == UnBounded ∨ sizeof(UserData) < TxMaxSduSize ) ∧	NumSegs = INT ((sizeof(data)+MaxSegSize-1) / MaxSegSize)
Connected	// Queue all but the last segment
	for(i=1;i <numsegs;i++) td="" {<=""></numsegs;i++)>
	AppendTail(TxQueue,
	[TTP_Segment, M=1, GetSegment(i,data)]
	}
	// Queue the last segment of the SDU
	AppendTail(TxQueue,
	[TTP_Segment, M=0, GetSegment(NumSegs,data)])
TTP_UData.request(UserData=data) ∧	Error
!Connected	
TTP_UData.request(UserData=data) \ Connected	LM_UData.request(ClientData=data)
TTP_LocalFlow.request(Flow=flow)	if (flow == on)
	RxSDU.busy = false;
	else
	RxSDU.busy = true;
LM_Connect.indication( CallingLsap=sap-id, ResultantQos=qos,	SendCredit = n; TxMaxSduSize = 0
ClientData=ConnectTTP-PDU  [P=0,InitialCredit=n,	MaxSegSize = MaxTxlrLapDataSize-3
UserData=data])	TTP-Connect.indication( CallingTTPSAP=sap-id,
	ResultantQos=qos, MaxSduSize=TxMaxSduSize,
	UserData=data );
LM_Connect.indication(	SendCredit=n; TxMaxSduSize = 0
CallingLsap=sap-id, ResultantQos=qos,	
ClientData=ConnectTTP-PDU [P=1,InitialCredit=n,	MaxSegSize = MaxTxIrLapDataSize-3
Parameters=plist,	for ( each (pi,pv) in plist)
UserData=data])	if (pi==PiMaxSduSize)
300.50.40 00.001,	TxMaxSduSize = pv;
	TTP-Connect.indication( CallingTTPSAP=sap-id,
	ResultantQos=qos,
	MaxSduSize=TxMaxSduSize,
	UserData=data);
LM_Connect.confirm(	SendCredit=n; TxMaxSduSize = 0;
CalledLsap=sap-id,	
ResultantQos=qos,	MaxSegSize = MaxTxlrLapDataSize-3
ClientData=ConnectTTP-PDU	TTD 0
[P=0, InitialCredit=n,	TTP_Connect.confirm(.CalledTTPSAP=sap-id,
UserData=data])	ResultantQos=qos,
	MaxSduSize=TxMaxSduSize
	UserData=data);

Event	Action
	Connected=True;
LM_Connect.confirm(	SendCredit=n; TxMaxSduSize = 0;
CalledLsap=sap-id,	
ResultantQos=qos,	MaxSegSize = MaxTxIrLapDataSize-3
ClientData=ConnectTTP-PDU	
[P=1, InitialCredit=n,	for ( each (pi,pv) in plist)
Parameters=plist,	if (pi==PiMaxSduSize)
UserData=data])	TxMaxSduSize = pv;
	TTD Connect confirm/ ColledTTDCAD, con id
	TTP_Connect.confirm(.CalledTTPSAP=sap-id, ResultantQos=qos,
	MaxSduSize=TxMaxSduSize
	UserData=data);
	Connected=True;
LM_Disconnect.indication( Reason=r,	Connected=False; Flush(TxQueue);
ClientData=data)	/* Queue inbound disconnect to allow buffer data to drain */
,	AppendTail( RxQueue,
	[TTP_Disconnect, Reason=r, ClientData=data]);
LM_Data.indication(	/* Dataless FlowData TTP-PDU */
ClientData=FlowData TTP-PDU	SendCredit = SendCredit+n;
[M=m, DeltaCredit=n,	
UserData=data])∧	
sizeof(UserData)==0	
LM_Data.indication(	/* Deal with the inbound Credit */
ClientData=FlowData TTP-PDU	SendCredit = SendCredit+n; RemoteCredit = RemoteCredit-1;
[M=m, DeltaCredit=n,	/* D.+ D ' I Comment on D. O */
UserData=data]) ∧	/* Put Received Segment on Rx Queue */
sizeof(UserData) > 0 LM_UData.indication(ClientData=data)	AppendTail(RxQueue,[TTP_Segment, M=m, Userdata=data])  TTP_UData.indication(UserData=data)
·	Connected=False;
Head(TxQueue)== [TTP_Disconnect, UserData=data]	Flush(TxQueue); Flush(RxQueue);
[TTF_DISCOILIECT, OSETDATA=UATA]	LM_Disconnect.request( Reason=UserRequested,
	ClientData=data);
	Onombuta data y,
Head(TxQueue) ==	n=AvailCredit; AvailCredit=0;
[TTP_Segment, M=m, UserData=data] \triangle	If(n>127) { AvailCredit=n-127; n=127 }
SendCredit>0	RemoteCredit=RemoteCredit+n;
	SendCredit=SendCredit-1;
	LM_Data.request( ClientData=
	Data TTP-PDU
	[M=m, DeltaCredit=n,UserData=data] )
	DeQueueHead(TxQueue)
(Empty(TxQueue) ∨ SendCredit==0) ∧	/* Send a Dataless FlowData TTP-PDU */
RemoteCredit<=LowThreshold \( \text{Actilities at the O} \)	n AvailCradit AvailCradit 0
AvailCredit>0 ^	n=AvailCredit; AvailCredit=0; If(n>127) { AvailCredit=n-127; n=127 }
Connected	RemoteCredit=RemoteCredit+n;
	Nemoteoreult=Nemoteoreult+11,
	LM_Data.request( ClientData=
	Data TTP-PDU
	[M=0, DeltaCredit=n,UserData=NULL])
	[ivi o, Doita Ordati-II, Osci Data-ITOLL]

Event	Action
Head(RxQueue) ==	/* Non-terminal SDU Segment */
[TTP_Segment, M=1, UserData=data] ^	RxSdu.size=RxSdu.size+sizeof(data);
RxMaxSduSize ≠ 0 ∧	
!RxSdu.busy	if( RxSdu.size<=RxMaxSduSize >
	RxMaxSduSize==UnBounded) {
	RxSdu.data = Reassemble(RxSdu.data,data);
	}
	/* Recycle Segment Buffer */
	DeQueueHead(RxQueue)
	AvailCredit = AvailCredit+1;
( Head(RxQueue) ==	/* Last SDU Segment or Inbound SAR disabled*/
[TTP_Segment, M=0, UserData=data] ∧	
!RxSdu.busy ) ∨	RxSdu.size=RxSdu.size+sizeof(data)
( Head(RxQueue) ==	if( RxSdu.size<=RxMaxSduSize ∨
TTP_Segment, M=m,UserData=data] ∧	RxMaxSduSize==UnBounded ∨
RxMaxSduSize ==0 ) ^	RxMaxSduSize==0)
!RxSdu.busy )	RxSdu.data = Reassemble(RxSdu.data,data);
	TTP_Data.indication(UserData=RxSdu.data, Status=OK);
	} else {
	TP_Data.indication( UserData=RxSdu.data,
	Status=Truncated);
	}
	/* Recycle Segment Buffer */
	DeQueueHead(RxQueue)
	AvailCredit = AvailCredit+1;
Head(RxQueue) ==	Flush(RxQueue); /Should be empty anyway */
[TTP_Disconnect, Reason=r, ClientData=data] ^	TTP_Disconnect.indication(Reason=r,ClientData=data);
!RxSdu.busy	

Table 2-1 Tiny TP Entity - Event Action Table

# 3. IrLMP IAS Object and Attributes

# 3.1 Exported Attributes

This section defines an attribute that is intended for use in the definition of object classes which represent service providers that make their service available via a TTP entity.

Use of this attributes is not mandatory, but its use is strongly encouraged in those circumstances where an attribute is required for the same purpose as this attribute is defined.

Attribute Name	Value Type	Description
IrDA:TinyTP:LsapSel	Integer	The value carried in this attribute identifies the IrLMP LSAP/TTPSAP of the TTP entity that provides access to the service represented by the containing object
		Legal values are restricted to the range 0x01-0x6f.

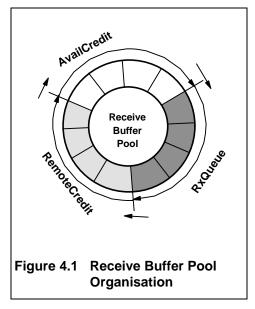
# 4. Appendix A Implementation Considerations

# 4.1 Tiny TP Buffering.

The description of Tiny TP given in Section 2.4 explicitly includes both segment buffering, the receive buffer pool and the RxQueue and a SAR Reassembly buffer (the variable RxSDU).

#### 4.1.1 Receive Buffer Pool

The receive buffer pool and receive queue shown in Figure 2.4 may be implemented as a circular buffer as shown below.



If this is implemented as a circular list rather than an array, its size may be altered dynamically, provided buffers are added or removed in the current AvailCredit region.

Note that Tiny TP can function with a single buffer in this receive buffer pool. However, a single TTP connection cannot then take full advantage of the underlying IrLAP window, except for an IrLAP window size of 1. If resources allow the size of the TTP receive buffer pool for a TTP connection should be at least equivalent to the size of the current IrLAP receive window. In this way a single TTP connection can the entire IrLAP window. Additional credit up to twice the IrLAP window size enables the connection to make smooth progress without the need to rapidly advance fresh credit as inbound PDUs are consumed and buffer space recycled.

Thus a TTP receive buffer pool size of twice the IrLAP receive window size should allow a Tiny TP connection to progress smoothly. Nevertheless, even with a TTP receive buffer pool size of just 1 TTP will function, although progress is unlikely to be smooth.

#### 4.1.2 SAR Reassembly Buffer

The description of Tiny TP given in this document also explicitly includes a per TTP connection SAR reassembly buffer. However, if the API exposed by an implementation of Tiny TP supports the partial delivery of SDUs then this buffer is entirely unnecessary. Buffering of inbound PDUs is all this is required ie. the receive buffer pool described in the previous section. Buffers from the RxQueue section of the pool may be delivered to the TTP client, thus freeing them to collect more data segments.

Thus a implementation of Tiny TP with minimal buffering requirements would provide paritial SDU delivery and use a single TTP-SDU buffer per receive buffer pool.

Another observation that may assist the implementor is that inbound Data TTP-PDUs need only be buffered on RxQueue whilst the SAR reassembly buffer is unavailable. If the SAR buffer is available, the data carried a freshly delivered PDU may be transferred directly.

# 4.1.3 Combined Buffer Pool and SAR Reassembly Buffer

Another alternative for reducing the amount of buffer space require for TTP is to combine the buffer pool and the SAR buffer. Referring to Figure 4.1 above, the RxQueue segment performs the function of the SAR buffer. In this case received Data TTP-PDUs are packed into the receive buffer and the total size of the pool must equal or exceed that of client specified maximum receive SDU size. Credit is only advanced as the amount of space under the 'AvailCredit' portion successively exceeds integer multiples of the current maximum segment size. If the entire buffer become filled with an incompletely reassembled SDU truncated delivery should occur (freeing the buffer space) and resynchronisation is then accomplished at the next SDU boundary.

# 4.2 Closing TTP Connections

Tiny TP does not implement graceful disconnect. However, under normal circumstances, a <code>TTP\_Disconnect.request</code> will be invoked from one end of a TTP connection. Data in the reverse direction may be lost if it has not all been delivered to a TTP client. However, data previously send by the TTP client that initiates the disconnect will be delivered before the corresponding <code>TTP\_Disconnect.indication</code> is delivered to the peer TTP client.

If TTP disconnect can be initiated from either end then it is necessary for TTP clients to ensure that it is safe to close a TTP connection. Implementors of TTP clients should be aware that if no measures are taken in the application protocol to ensure that it is 'safe' to close a TTP connection (eg. an exchange of "I'm Done", "So am I" messages) prior to the invocation of TTP\_Disconnect.request data may be lost in EITHER direction.

# 4.3 Byte Stream v Sequenced Packet Service

Strictly, Tiny TP offers a sequence packet service. Even if MaxSduSize are allowed to default during connection establishment then SDU boundaries are still maintained, however the SDU is constrained in size to fit within a single maximum sized Data TTP-PDU.

Thus with SAR disabled, TTP may be used to implement either: a sequenced packet service, where SDU boundaries are preserved between TTP peers but the maximum SDU size is constrained by the maximum sized Data TTP-PDU; or a byte-stream service where there is no guarantee that SDU boundaries are preserved between peer TTP clients.

Implementors of TTP clients should be aware of this distinction, particularly in cases where the relative alignment of SDUs and PDUs is important to the operation of the application protocol.